

SPL018-FB4-17W


No. of responses = 12

Survey Results Legend Relative Frequencies of answers Mean 0% n=No. of responses av.=Mean dev.=Std. Dev. ab.=Abstention Question text Left pole Right pole Scale Histogram 1.1) Gender: n=10 Female 0% 100% 80% 20% ^{1.2)} The contents of the course were very interesting. n=10 av.=1,2 dev.=0,4 I strongly agree I strongly disagree 27,3% ^{1.3)} This particular course was very important in its n=11 av.=1,5 dev.=0,7 I strongly agree I strongly disagree contribution towards reaching the goals of the academic program. 81,8% 18,2% **0%** 0% ^{1.4)} The lecturer was motivating. n=11 av.=1,2 dev.=0,4 I strongly agree I strongly disagree 18,2% 0% 9.1% 0% ^{1.5)} Overall, I would rate the course as n=11 av.=1,5 dev.=0,9 very good very bad

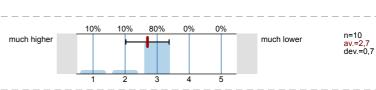
EvaSys Evaluation

2. Questions from the director of studies


2.1) I am studying



22) Compared to other courses my workload for this course was



n=10



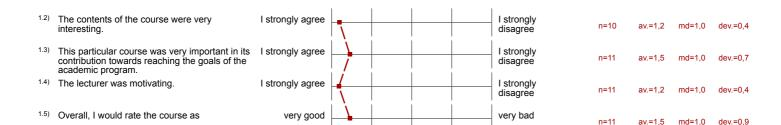
Profile

Compilation:

SPL018-FB4-17W

Values used in the profile line: Mean

1 . University wide section



2. Questions from the director of studies

